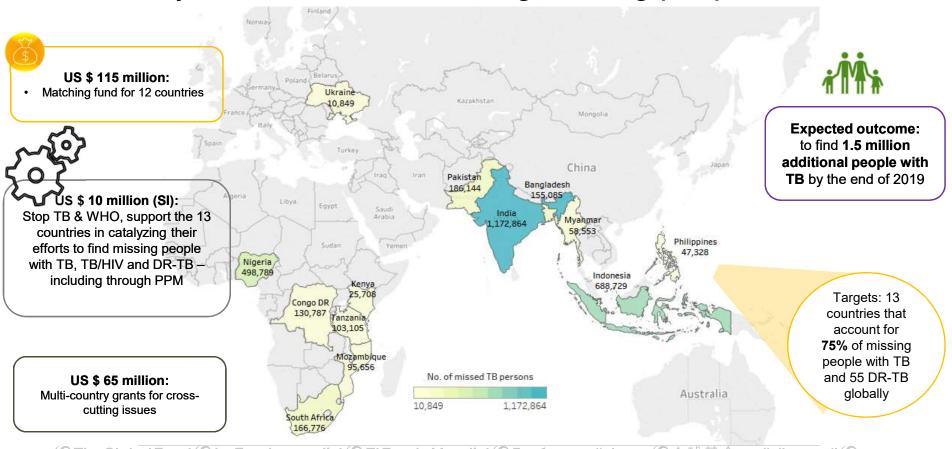
Africa Regional TB summit
It's time for Africa to step up efforts to find all missing people with TB
4-6 March, 2019
Kigali, Rwanda

Eliud Wandwalo
TB Technical Lead, The Global Fund

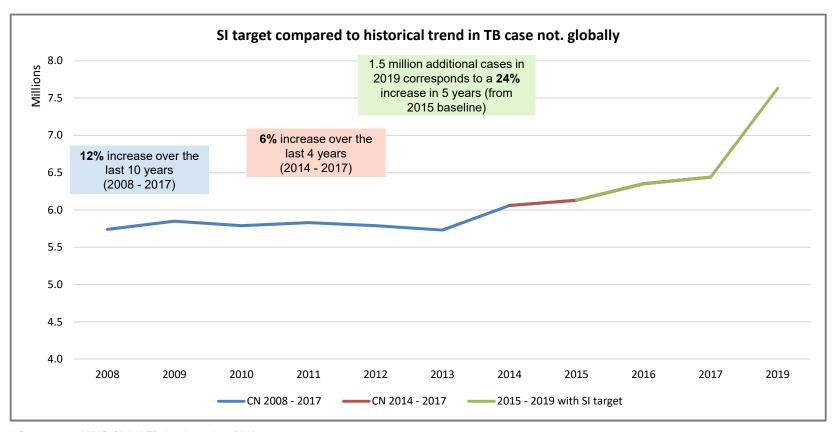
The Global Fund

Catalytic Fund for TB - Finding missing people with TB



⑤ The Global Fund ⑤ Le Fonds mondial ⑤ El Fondo Mundial ⑤ Глобальный фонд ⑤全球基金 الصندوق العالمي ⑤

TB Catalytic investments and Strategic Initiative (3)



^{*} Data source: WHO Global TB database Jan. 2018

Baseline case notification and 2019 PF targets

s/N	Country	Estimated TB incidence - 2015	TB case notification - 2015	Missing TB cases in 2015	TB Case notification - 2019 PF targets	Contribution to additional TB cases by 2019 (#)	Est. contribution to 1.5 million additional cases (if 85% of PF targets are achieved)	Contribution to 1.5 million additional TB cases (%)
1	Bangladesh	362,000	206,915	155,085	249,607	42,692	36,090	2.4%
2	Congo DR	250,000	119,213	130,787	165,988	46,775	39,542	2.6%
3	India	2,840,000	1,667,136	1,172,864	2,670,000	1,002,864	847,787	56.5%
4	Indonesia	1,020,000	328,895	691,105	602,473	273,578	231,274	15.4%
5	Kenya	107,000	81,292	25,708	98,124	16,832	14,229	0.9%
6	Mozambique	154,000	58,344	95,656	97,688	39,344	33,260	2.2%
7	Myanmar	197,000	138,447	58,553	162,208	23,761	20,087	1.3%
8	Nigeria	586,000	87,211	498,789	236,649	149,438	126,330	8.4%
9	Pakistan	510,000	323,856	186,144	423,082	99,226	83,882	5.6%
10	Philippines	324,000	276,672	47,328	297,355	20,683	17,485	1.2%
11	South Africa	454,000	287,224	166,776	324,053	36,829	31,134	2.1%
12	Tanzania	164,000	60,895	103,105	80,403	19,508	16,491	1.1%
13	Ukraine	41,000	30,151	10,849	33,000	2,849	2,408	0.2%
	TOTAL	7,009,000	3,666,251	3,342,749	5,440,630	1,774,379	1,500,000	100%

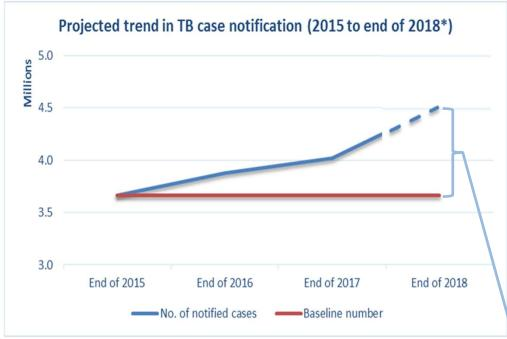
The Global Fund S Le

Africa region target: 260,986 or 17.3% of the total target

African region: 79% of the target Tanzania: 93% of target by 2018

الصندوق العالمي

TB catalytic investments: trend in case notification



Country	S1 2015	S1 2017	S1 2018	% change S1 2017 vs S1 2018	% change S1 2015 vs S1 2019
Bangladesh	103,458	121,320	130,232	7%	26%
Congo DR	59,607	75,043	81,840	9%	37%
India	833,568	893,341	1,123,365	26%	35%
Indonesia	164,448	221,086	200,125	-9%	22%
Kenya	40,646	41,800	49,908	19%	23%
Mozambique	29,172	42,688	48,422	13%	66%
Myanmar	69,224	65,209	64,069	-2%	-7%
Nigeria	43,606	51,194	53,054	4%	22%
Pakistan	161,928	179,612	185,158	3%	14%
Philippines	138,336	158,633	162,501	2%	17%
South Africa	143,612	110,082	108,967	-1%	-24%
Tanzania	30,448	34,237	35,518	4%	17%
Ukraine	15,076	13,615	14,098	4%	-6%
SUB-TOTAL	1,833,126	2,007,856	2,257,257		

- Analysis is based on LFA-validated data for Q1 and Q2 2018 as reported to GF.
- The assumption is that countries will maintain the same performance (89%)
 against their PF targets in Q3 and Q4 2018.

848,000 additional TB cases expected to be notified by the end of 2018

* Semester 1 (i.e. Q1+Q2) of 2015 and 2017 figures assumed to be half of the annual TB notification

ூ The Global Fund இ Le Fonds mondial இ El Fondo Mundial இ Глобальный фонд இ全球基金 الصندوق العالمي இ

Conclusion

- TB catalytic funding has set very ambitious targets: double the number of notified cases in 5 years
- Africa is making significant progress but needs to scale up efforts to get it's share of over 260,000 cases and achieve a minimum of 85% of PF targets from the current 79%
- Countries are implementing innovative approaches and best practices which need to be adopted and scaled up
- Global Fund will be working with countries and partners to support rapid adoption of new guidelines

Thank you!









Africa Regional TB summit

4-6 March, 2019 | Kigali, Rwanda

Theme: It's time for Africa to step up efforts to find all missing people with TB

இ The Global Fund இ Le Fonds mondial இ El Fondo Mundial இ Глобальный фонд இ全球基金 الصندوق العالمين